

Solera CUSTOM ARCHITECTURAL LIGHTING • 1610 SISMET ROAD, MISSISSAUGA ON, L4W 1R4

Date:		
Туре:		
Project:		

WED-S - WALL MOUNT

DESCRIPTION:

Constructed of fabricated aluminum with door frame design.



Name	Lamping	Lumens	Color Temp	Electrical		Mounting	
WED-S	60W LED (Max)	7800	3000K	UNV 120-277V		WM	Wall Mount
			4000K	HLV	347-480V		
			5000K				
	*Contact for other wattages		*Specify other				

	Lens		Light Pattern		Options		Finishes	
CG	Clear Glass Lens	FT	Forward Throw	PC	Button Photocell	BL	Black	
FG	Frosted Glass Lens			EM	Emergency Battery	WH	White	
				SF	Single Fuse	SG	Silver Grey	
				DM	0-10V Dimming	BZ	Bronze	
						*See finishes info on website		

ŀ	Lumens	are	based	on	Max	Wattage	and	5000K	CCT
---	--------	-----	-------	----	-----	---------	-----	-------	-----

Std - Standard Offering

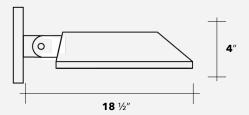
WEDGE-S -___-_-_-_-

Customization Notes:

>>> Info on this spec sheet will change without notice as product development is an ongoing process.

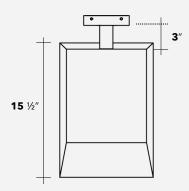


Dimensions & Mounting (drawings are not to scale)

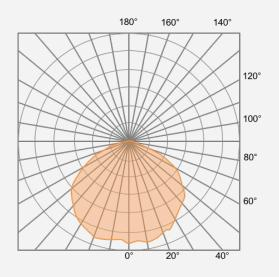




Iso View



Polar Graph



Forward Throw